Vowels Consonants

English: American Pronunciation

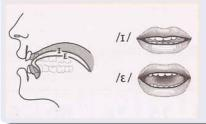
A. Meduna, J. Martiško

April 10, 2017

<ロ> < ()、 < ()、 < ()、 < ()、 < ()、 < ()、 < ()、 < ()、 < ()、 < ()、 < ()、 < ()、 < ()、 < ()、 < ()、 < (), < (), < (), < (), < (), < (), < (), < (), < (), < (), < (), < (), < (), < (), < (), < (), < (), < (), < (), < (), < (), < (), < (), < (), < (), < (), < (), < (), < (), < (), < (), < (), < (), < (), < (), < (), < (), < (), < (), < (), < (), < (), < (), < (), < (), < (), < (), < (), < (), < (), < (), < (), < (), < (), < (), < (), < (), < (), < (), < (), < (), < (), < (), < (), < (), < (), < (), < (), < (), < (), < (), < (), < (), < (), < (), < (), < (), < (), < (), < (), < (), < (), < (), < (), < (), < (), < (), < (), < (), < (), < (), < (), < (), < (), < (), < (), < (), < (), < (), < (), < (), < (), < (), < (), < (), < (), < (), < (), < (), < (), < (), < (), < (), < (), < (), < (), < (), < (), < (), < (), < (), < (), < (), < (), < (), < (), < (), < (), < (), < (), < (), < (), < (), < (), < (), < (), < (), < (), < (), < (), < (), < (), < (), < (), < (), < (), < (), < (), < (), < (), < (), < (), < (), < (), < (), < (), < (), < (), < (), < (), < (), < (), < (), < (), < (), < (), < (), < (), < (), < (), < (), < (), < (), < (), < (), < (), < (), < (), < (), < (), < (), < (), < (), < (), < (), < (), < (), < (), < (), < (), < (), < (), < (), < (), < (), < (), < (), < (), < (), < (), < (), < (), < (), < (), < (), < (), < (), < (), < (), < (), < (), < (), < (), < (), < (), < (), < (), < (), < (), < (), < (), < (), < (), < (), < (), < (), < (), < (), < (), < (), < (), < (), < (), < (), < (), < (), < (), < (), < (), < (), < (), < (), < (), < (), < (), < (), < (), < (), < (), < (), < (), < (), < (), < (), < (), < (), < (), < (), < (), < (), < (), < (), < (), < (), < (), < (), < (), < (), < (), < (), < (), < (), < (), < (), < (), < (), < (), < (), < (), < (), < (), < (), < (), < (), < (), < (), < (), < (), < (), < (), < (), < (), < (), < (), < (), < (), < (), < (), < (), < (), < (), < (), < (), < (), < (), < (), < (), < (), < (), < (), < (), < (), < (), < (), < (), < (), < (), < (), < (), < (), < (), < (), < (), < (), < (),

/ε/

$/\epsilon$ / pronunciation



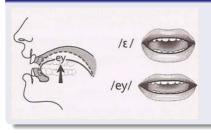
- Open your mouth a little more for /ε/
- /ε/ is a short, relaxed sound.

Examples $/\epsilon/$

pen, bell, checks, rest, spell

/ey/

/ey/ pronunciation

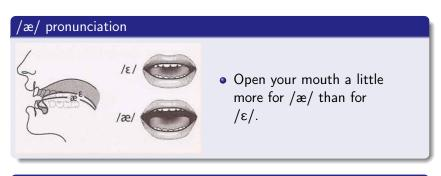


- Close your mouth a little for /ey/
- /ey/ is a long sound.
- Spread your lips and move your tongue up a little as you say it.

Examples $/\epsilon/ \times /ey/$

pen \times pain, wet \times wait, test \times taste, pepper \times paper, shed \times shade

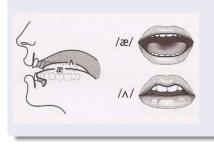






X (letter) \times axe, pen \times pan,men \times man, left \times laughed, said \times sad

$/\wedge/$ pronunciation

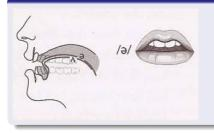


- Close your mouth a little for /∧/.
- Your tongue should rest in the middle of your mouth.
- /∧/ is a short, relaxed sound.

Examples $/ac/ \times / \wedge /$

cap \times cup, bag \times bug, cat \times cut, rag \times rug, angle \times uncle

/ə/ pronunciation



- Practice the sound $/\wedge/.$
- Make it very short for /ə/.
- The sound of /ə/is always short and weak.

イロト イポト イヨト イヨト

Examples /ə/

The sound /a/ is used in many unstressed syllables and words. The examples below show when to use the sound /a/. Stressed syllables are in bold.

chickan, tamatoes, lettace, a banana, a woman, woman

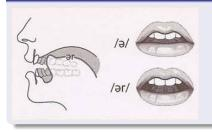
- \bullet /ə/ is the most common vowel sound in English.
- It is used in many unstressed syllables in words.
- It is also used in the weak pronunciation of many short structure words, such as *a*, *an*, *of* and *and*. These words almost always have a weak pronunciation with the sound /ə/.

can and can't

- Can is usually unstressed and has a weak pronunciation when another word follows it in a sentence. The vowel sound is reduced to /ə/.
- Can has a strong pronunciation when it is at the end of a sentence. It has the clear vowel sound $/\infty/$.
- Can't always has a strong pronunciation. It has the clear vowel sound /ə/.

/ər/

/ər/ pronunciation

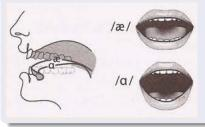


- Practice the short sound /ə/.
- Curl the tip of your tongue up and back to say /ər/.
- The sound /ər/ is pronounced as one short sound.

Note

The sound /ar/ will be further explained after the sound /r/.

/a/ pronunciation



- Practice the sound /æ/.
- Open yout mouth wide for the sound /a/.
- Your tongue should rest in the bottom of your mouth.

Examples $/a/ \times /a/$

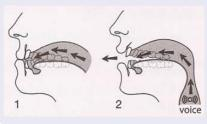
hat \times hot, cat \times cot, cap \times cop, sack \times sock, ran \times Ron

Examples $/\wedge/ \times /a/$

hut \times hot, cut \times cot, cup \times cop, suck \times sock

/b/

/b/ pronunciation



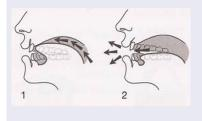
- Close your lips tight.
- Push air forward in your mouth.
- Open your lips quickly.
- Use your voice to say /b/.

Examples /b/

buy, bear, bill, cab, robe

/t/

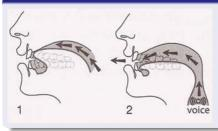
/t/ pronunciation



- Put your tongue just behind your top teeth, but do not touch them.
- Push air forward in your mouth.
- Then quickly move your tongue away.
- Do not use your voice.

/d/

/d/ pronunciation



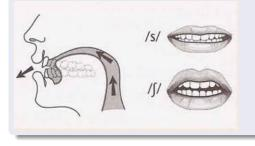
- Practice the sound /t/.
- Use your voice to say /d/.

Examples $/t/ \times /d/$

time \times dime, tore \times door, try \times dry, write \times ride, cart \times card

$/\int/$ pronunciation

/[/



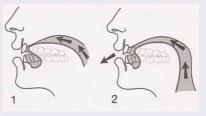
- Put the tip of your tongue up and back little to make /ʃ/.
- Push your lips forward a little into a circle.

Examples /∫/

shoe, sheats, shell, shine, leash

/t∫/ pronunciation

/tſ/



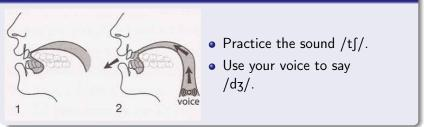
- To say /t∫/, begin to make /t/. Then move your tongue back and away from the roof of your mouth as you say /∫/.
- Do not use your voice.

Examples $/ \int \times / t \int /$

shop \times chop, sheep \times cheap, ships \times chips, cash \times catch, wash \times watch



/dʒ/ pronunciation

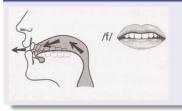


Examples $/t \int / \times /dz /$

cheap \times jeep, choke \times joke, cheers \times jeers, H \times age, batch \times badge

/f/

/f/ pronunciation



- Touch your top teeth with your bottom lip.
- Blow out air between your lip and teeth.
- Do not use your voice.

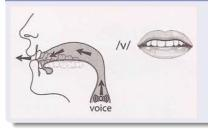
Examples $/p/ \times /f/$

pan \times fan, pull \times full, peel \times feel, copy \times coffee, cup \times cuff

Examples $/f/ \times /v/$

fan \times van, fine \times vine, few \times view, leaf \times leave

/v/ pronunciation



- Touch your top teeth with your bottom lip.
- Blow out air between your lip and teeth.
- Use your voice.

Examples $/b/ \times /v/$

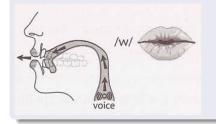
ban \times van, B \times V, best \times vest, boat \times vote, cabs \times calves

Examples $/f/ \times /v/$

fan \times van, fine \times vine, few \times view, leaf \times leave



/w/ pronunciation

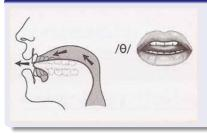


- Make your lips round and hard for /w/.
- Quickly relax your lips.

Examples $/v/ \times /w/$

V \times we, vet \times wet, vest \times west, vine \times wine, veil \times whale

$/\theta$ pronunciation



- Put the tip of your tongue between your front teeth.
- Blow the air between your tongue and top teeth.
- Do not use your voice.

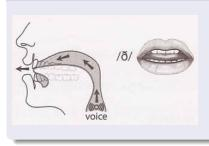
Examples $/s/ \times /\theta/$

sick \times thick, sum \times thumb, sink \times think, mouse \times mouth, pass \times path

Examples $/t/ \times /\theta/$

tie \times thigh, tree \times three, tanks \times thanks, bat \times bath

/ð/ pronunciation



- Put the tip of your tongue between your front teeth.
- Blow the air between your tongue and top teeth.

30

• Use your voice.

Examples $/d/ \times /\delta/$

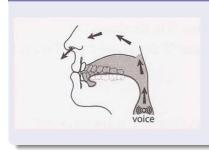
day \times they, dare \times there, doze \times those, breed \times breathe

Examples $/z/ \times /\delta/$

closing \times clothing, bays \times bathe, breeze \times breathe

/m/

/m/ pronunciation



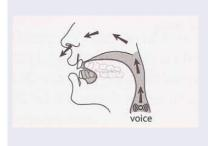
- Close your lips.
- Blow the air between your tongue and top teeth.
- Use your voice.
- The sound /m/ comes through your nose.

Examples /m/

make, summer, time, met, small, comes, smart, remember

/ n /

/n/ pronunciation

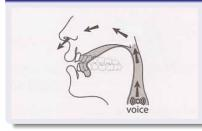


- Put the tip of your tongue on the roof of your mouth just behind your top teeth.
- Do not close your lips.
- Use your voice.
- The sound /n/ comes through your nose.

Examples $/m/ \times /n/$

me \times knee, mail \times nail, mine \times nine, comb \times cone, gum \times gun

/ŋ/ pronunciation



- Touch the back of the roof of your mouth with the back of your tongue.
- Use your voice.
- The sound /ŋ/ comes through your nose.

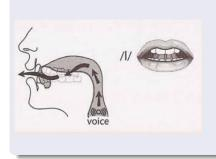
Examples $/n/ \times /n/$

thin \times thing, ban \times bang,ran \times rang, fans \times fangs, wins \times wings

Examples $/\eta k / \times /\eta /$

think \times thing, bank \times bang, sink \times sing, rink \times ring

/I/ pronunciation



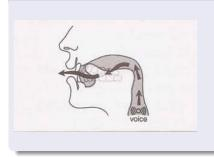
- Put the tip of your tongue just behind your front teeth.
- Use your voice.
- To make the sound /l/, the air goes over the sides of your tongue and out of your mouth.

イロト イポト イヨト イヨト

Examples $/n/ \times /l/$

night \times light, no \times low, nine \times line, connect \times collect, snow \times slow

/l/ pronunciation

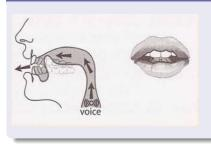


- /l/ sounds a little different at the end of a word or before a consonant.
- As you say /l/, raise the back of your tongue toward the roof of your mouth.

Examples $/n / \times /l /$

ten \times tell, pin \times pill, bone \times bowl, mine \times mile

/r/ pronunciation



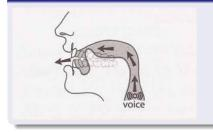
- Turn the tip of your tongue up.
- Do not touch the roof of your mouth with the tip of your tongue.
- Make your lips a little round.

Examples $/l / \times /r/$

long \times wrong, light \times write, pilot \times pirate, glass \times grass, cloud \times crowd

/r/ after Vowels

/r/ pronunciation



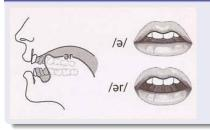
- To say the sound /r/ after a vowel, curl the tip of your tongue up.
- Do not touch the roof of your mouth with the tip of your tongue.

Examples /l/ \times /r/

heel \times hear, pail \times pear, fall \times four, file \times fire, towel \times tower

/ər/

/ər/ pronunciation



- Practice the short sound /ə/.
- Curl the tip of your tongueup and back to say /ər/.

イロト イポト イヨト イヨト

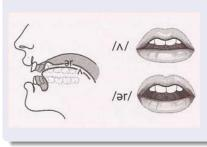
• The sound /ər/ is pronounced as one short sound.

Examples /ər/

The sound /ər/ is used in many unstressed syllables spelled with a vowel+r. The examples below show when to use the sound /ər/. Stressed syllables are in bold. waitər, lawyər, actər, portər, farmər, teachər

/ər/ (stressed)

Stressed /ər/ pronunciation



- Practice the short sound $/\wedge/.$
- Close your mouth a little.
- Curl the tip of your tongue up and back to say /ər/.
- The sound /ər/ is pronounced as one sound.

Examples /ər/

fur, stir, burn, hurts, shirt, bird, girl

Further Reading



A. Baker and S. Goldstein.

Pronunciation Pairs Student's Book with Audio CD. Pronunciation pairs: an introduction to the sounds of English. Cambridge University Press, 2007.

- Bob Dylan.
 - Roll on John, 2012.